Stifel Private Equity Seminar

NB PRIVATE EQUITY PARTNERS LIMITED

NEUBERGER BERMAN

NBPE Overview

NBPE invests directly in the equity and debt of private equity backed companies

Manager: Neuberger Berman Private Equity

Listing Date: 2007

Market Capitalisation: £530.2m

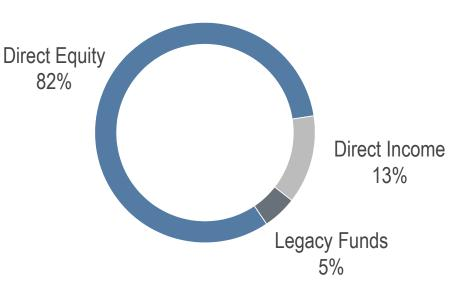
Net Asset Value: \$850.7m

3 Year NAV Return (USD / GBP): 37.5% / 44.1%

3 Year Share Price Return (USD / GBP): 61.9% / 69.7%

Current Share Price: £10.90

Dividend Yield: 3.8% annualised yield based¹

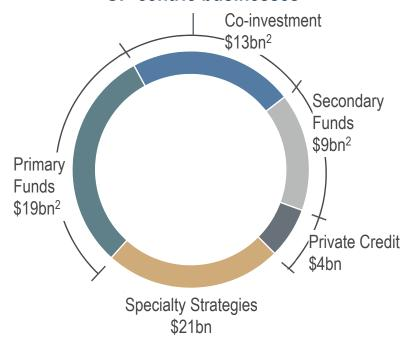


Note: NBPE data as of 28 February 2019; GBP share price returns converted at daily GBP/USD close FX rates. Numbers may not sum due to rounding. All performance figures assume re-investment of dividends at NAV or closing share price on the ex-dividend date and reflect cumulative returns over the relevant time periods shown and are not annualised returns; share price return data based on the London Stock Exchange. Market capitalisation and share price as of 19 March 2019.

1. 28 February 2019 dividend yield based on closing share price and annualised dividends of \$0.56 per Share, converted at the 28 February 2019 FX rate.

Neuberger Berman Private Equity Platform

GP-centric businesses³



- Over 30 Years of Industry Experience
- Over \$65 Billion of Commitments Managed¹
- Over \$7 Billion Committed Annually over the last 3 years⁴
- Leverages the Resources of Neuberger Berman
- Focus on ESG: Integration Across Sourcing, Due Diligence & Monitoring

Represents aggregate committed capital since inception through February 2019, including commitments in the process of documentation.

^{2.} Includes estimated allocations of dry powder for diversified portfolios consisting of primaries, secondaries, and co-investments. Therefore, AUM may vary depending on how mandates are invested over time

^{3.} Includes commitments from NBPE.

^{4.} Average over the past three years (2016 – 2018).

Neuberger Berman Co-investment Platform

Leverages the Neuberger Berman Private Equity Platform

Seeks co-investments sourced from high-quality private equity managers across multiple transaction types Across the NB Platform, Reviewed over 1,900 Co-Investment Opportunities¹since 2009

Across the NB Platform, invest between <\$10m - \$400m in each company

NBPE makes Direct Equity Investments by Co-investing alongside Private Equity Managers

NBPE typically invests between \$2m - \$25m in companies

Since the beginning of 2014, NBPE invested \$710 million in 99 direct equity investments and generated a 19% gross IRR²

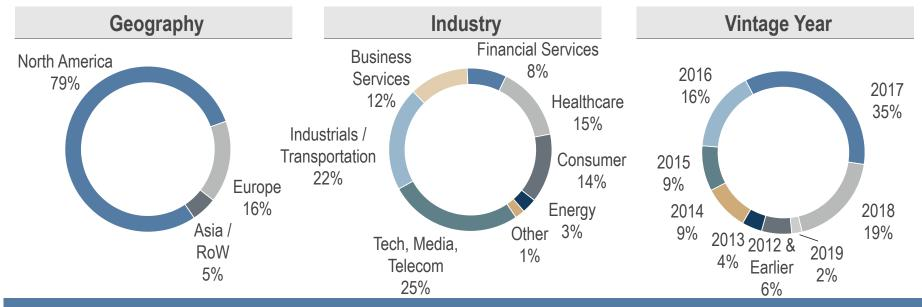
Typically pay no management fee / carry to underlying GP (~96% of NBPE Deals by fair value)

All information is as of 28 February 2019, unless otherwise noted.

^{1.} Metrics since 2009, which is when Neuberger Berman returned to independence as an employee-controlled asset management firm. The co-investment transactions completed since 2009 are most reflective of NB's current co-investment strategy and team as well as firm resources.

^{2. 2014 - 2018} vintage investments, based on fair value as of 31 December 2018.

NBPE Portfolio Diversification

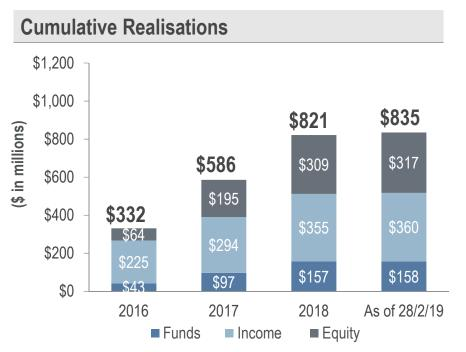


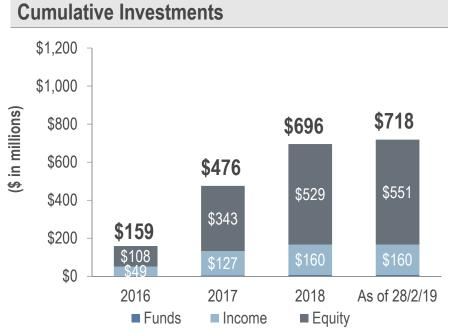
Broad sector diversification, weighted to North America; over 85% of value invested since the beginning of 2014

Note: as of 28 February 2019. Data based on fair value. Numbers may not sum due to rounding. Please see endnotes for information on diversification calculations.

Investment Activity and Liquidity

Over \$800 million of realisations since 2016 and over \$700 million of new investments

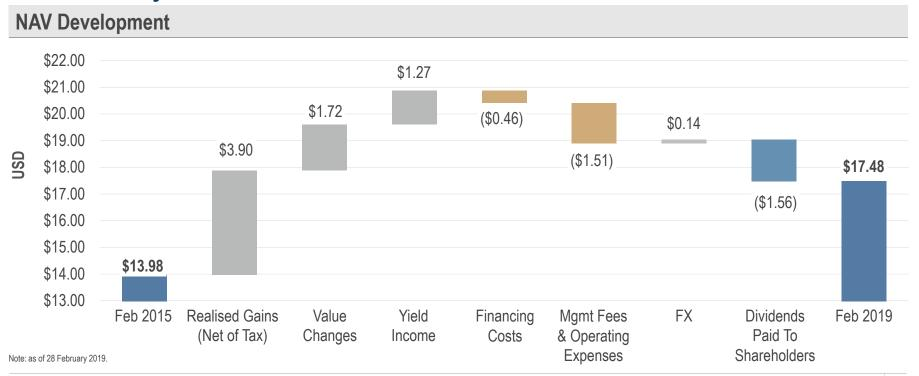


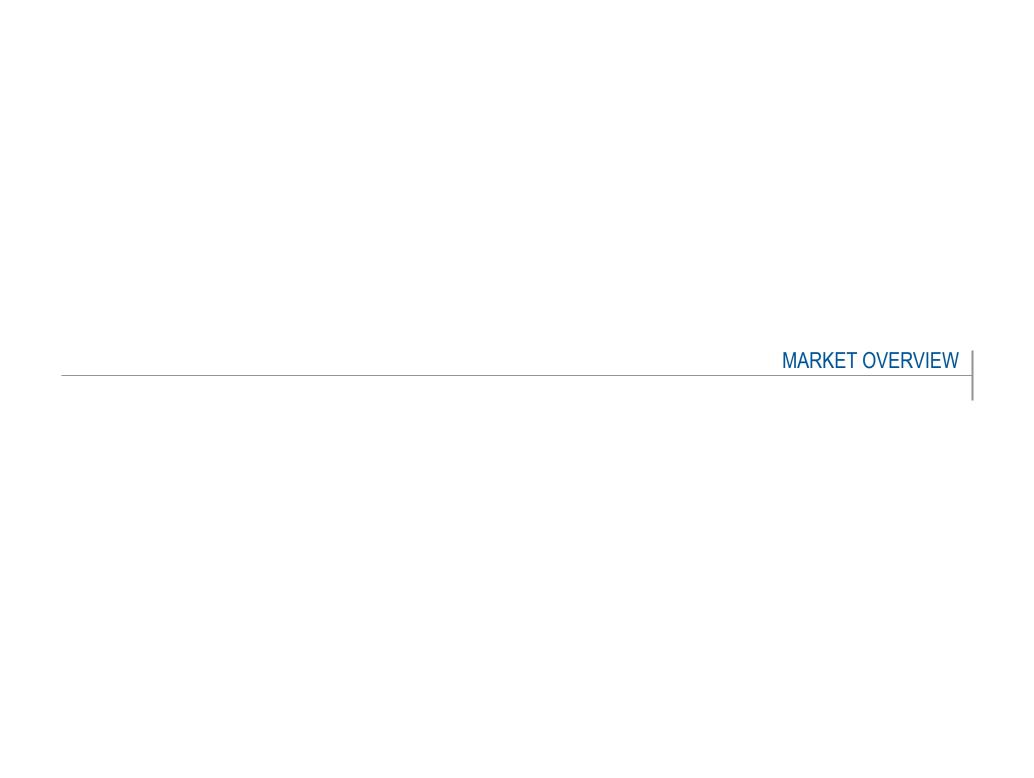


Note: as of 28 February 2019. Numbers may not sum due to rounding.

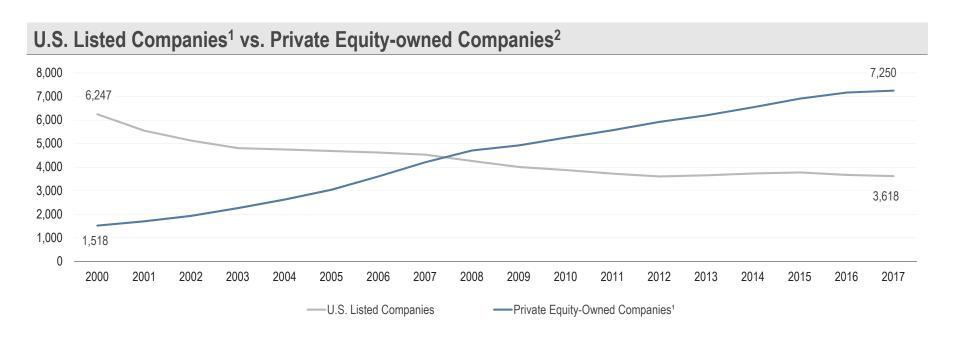
NAV Development Over the Last Three Years

NAV appreciation of \$3.50 per Share after \$1.56 per Share paid in dividends over the last three years





Steady Decline in the Number of Public Companies

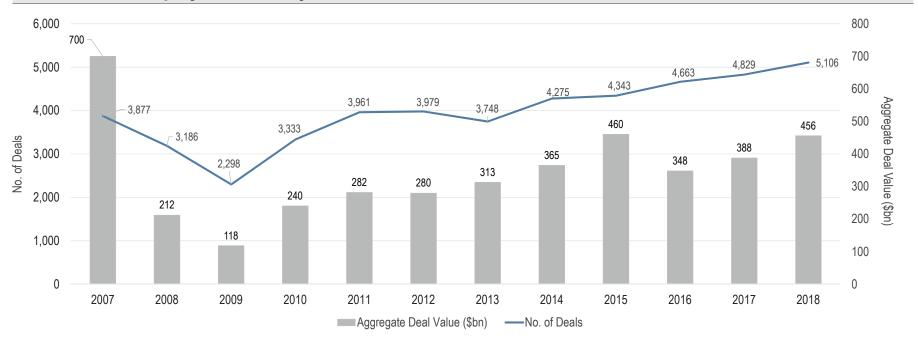


^{1.} Source: Jay R. Ritter, Warrington College of Business Administration, University of Florida; University of Chicago Center for Research in Security Prices. As of 31 December 2017.

^{2.} Source: PitchBook: "2017 Annual US PE Breakdown."

Global Buyout Deal Volume

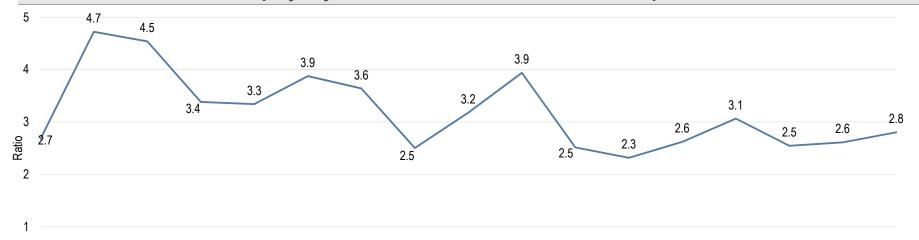
Global Private Equity-Backed Buyout Deals, 2007-2018



^{1.} Source: 2019 Pregin Global Private Equity and Venture Capital Report

Private Equity "Dry Powder"

Ratio of Year-End Private Equity Dry Powder Levels to Prior-Year Total Capital Called, 2001-2017

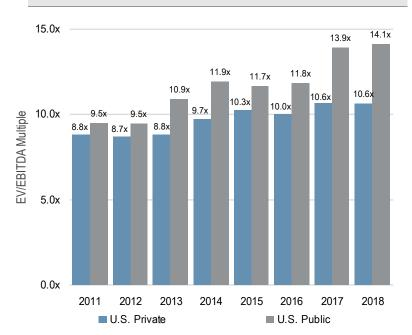




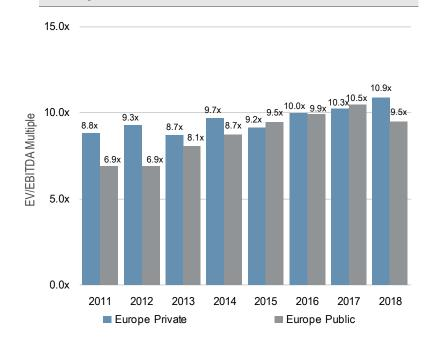
^{1.} Source: 2019 Pregin Global Private Equity and Venture Capital Report

U.S. & European Public and Private Valuation Multiples

U.S. Public vs. Private Valuations



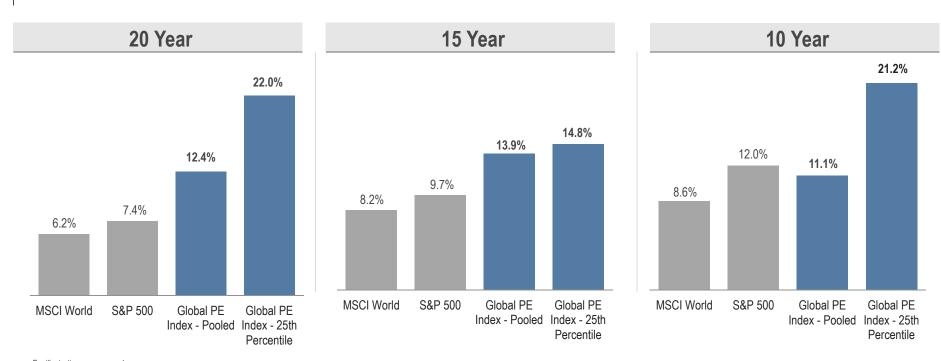
European Public vs. Private Valuations



Source: S&P Capital IQ LCD. As of 4Q, 2018.

Note: As of December 31, 2018. Valuations represent EV / EBITDA multiples. Public multiples based on Russell 2000 for the US and FTSE All-World Developed Europe Index for Europe.

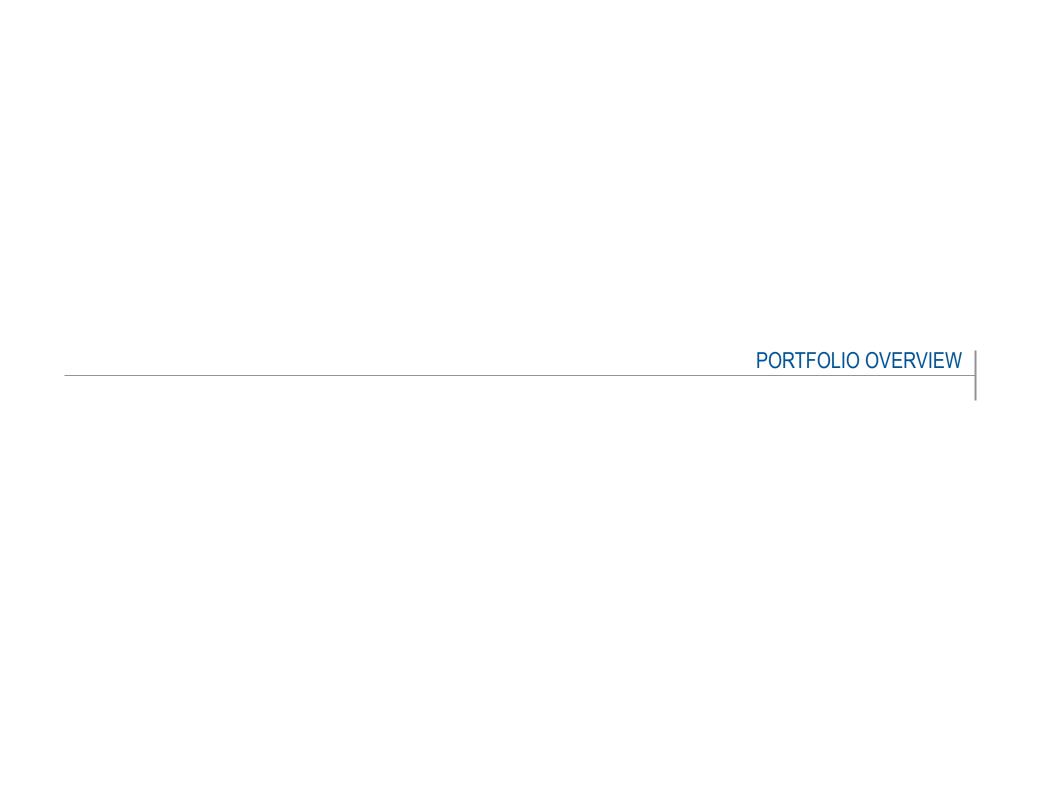
Annualised Performance: Public vs. Private



For illustrative purposes only.

Source: Cambridge Associates. Represents pooled horizon net IRR and first quartile net return for the Global Private Equity Index from Cambridge Associates as of September 30, 2018, which is the latest data available. Past performance is not indicative of future results.

MSCI World, S&P 500, & Cambridge PE Index are unmanaged and not available for direct investment.



NBPE Direct Equity Portfolio

Direct equity portfolio key statistics

Fair Value of Equity
Investments

\$845

Number of Investments

102

Companies

63

Sponsors

96%

Direct equity fair value no fee / no carry basis

10.5x

Valuation Multiple EV / EBITDA

4.4x

Leverage Multiple
Net Debt / EBITDA

5.7%

LTM Revenue Growth

9.2%

LTM EBITDA Growth

Note: As of 28 February 2019.

^{1.} Analysis based on 83 private companies, representing 79% of direct equity fair value and excludes public companies, equity invested alongside healthcare credits, financial services companies valued on a multiple of book value or other income metrics, E&P companies valued on a creage or reserves and escrow value (ie companies valued on metrics other than EBITDA). Revenue and EBITDA of companies denominated in foreign currency are converted to US Dollars at the average US Dollar exchange rate for the 12 month period from 30/6/18; leverage and enterprise value is converted to US Dollars at the year end exchange rate. Companies valued on a revenue multiple are excluded from EV/EBITDA metrics. Portfolio company operating and valuation metrics are based on the most recently available (unaudited) financial information for each company at the time of the analysis. Where necessary, estimates were used, which include pro forma adjusted EBITDA and revenue, annualised quarterly operating metrics and LTM periods as of 30/6/18 and 31/3/18. Data weighted by private equity fair value as of 30 June 2018.

New Equity Investments

Over \$200 million invested in new direct equity investments in 2018



New Mountain Capital
Feb 2018
Industrials

BOMGAR"

Francisco Partners
Jun 2018
Software



Cartesian Capital
Dec 2018
Consumer



Pritzker Private Capital
May 2018
Consumer



FTV Capital
Jun 2018
Financial Technology



Aug 2018
Oil & Gas



Hellman &Friedman Aug 2018 Financial Services



BC Partners
July 2018
Environmental Services

Healthcare Services Co.

Not Disclosed
Feb 2018
Healthcare Services

NB RENAISSANCE PARTNERS

Healthcare Device Co.*

Not Disclosed

Jun 2018

Healthcare Devices

Hivory KKR Dec 2018 Telecom Holley

Sentinel Capital
Oct 2018
Automotive

HUSKY

Platinum Equity
Sep 2018
Injection Molding

MedPlast

JLL Partners
Jun 2018
Medical Devices

Gryphon Partners

phon Partners

Jun 2018

Cosmetics

NB Renaissance
Jun 2018

Diversified



Aug 2018
Consumer Apparel

PLASKOLITE

Pritzker Private Capital
Dec 2018
Industrials

RENAISSANCE'

Francisco Partners
Jun 2018
Education Software

SAFE FLEET

Oak Hill
May 2018
Vehicle Safety Equipment

Undisclosed Technology Company* Not Disclosed July 2018

Technology

Vinci Partners
Jun 2018

Education

Verifone°
Francisco Partners
Aug 2018
Fin Tech / Payments

△ZPG

Silver Lake
Jul 2018
Internet / Media

Note: As of 31 December 2018.

*Due to confidentiality provisions, company name cannot be disclosed.

Equity Realisations and IPOs

NBPE continued to produce strong liquidity from its equity investments in 2018

Financial Services Co.*

Not Disclosed

Investment Year: 2016



Investment Year: 2015



















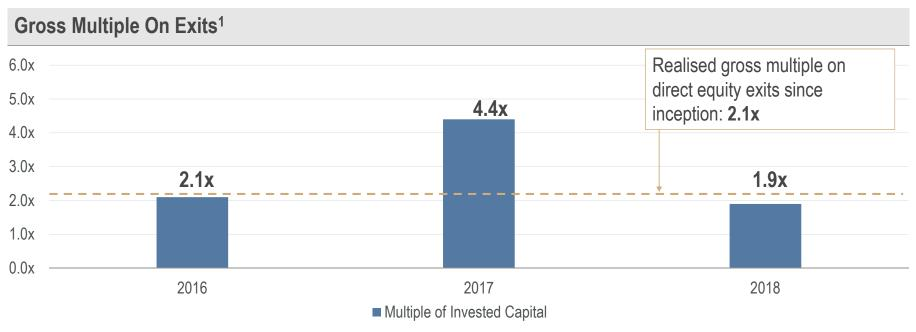








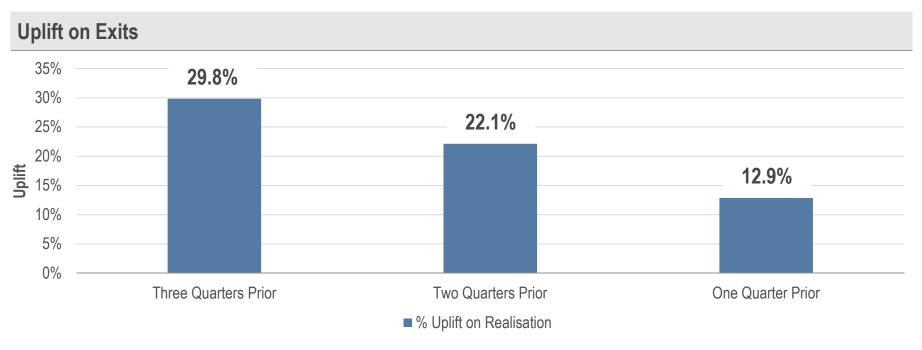
Direct Equity Exit Results



^{1.}As of 28 February 2019. Data includes one announced 2019 exit based on the expected exit value and is subject to customary closing conditions. Includes full exits only. Excludes partial exits, recapitalisations and IPOs until the stock is fully exited. Year represents the year of final exit. Exit year for public companies determined by the date of the final cash flow. Proceeds include funds that are currently in escrow, but are expected to be received. Returns are presented on a "gross" basis (i.e. they do not reflect the management fees, carried interest, transaction costs and other expenses that may be paid by investors, which may be significant and may lower returns)

Valuation Uplift On Exits

~30% uplift from the valuation three quarters prior to exit1



^{1.}As of 28 February 2019. Analysis includes ten IPOs, two partial exits, and eighteen full direct equity investment exits since January 2016. For investments which completed an IPO, the value is based on the closing share price on the IPO date; however NBPE remains subject to customary IPO lockup restrictions. Returns are presented on a "gross" basis (i.e. they do not reflect the management fees, carried interest, transaction costs and other expenses that may be paid by investors, which may be significant and may lower returns).

NBPE Income Portfolio

Income portfolio key statistics

Fair Value of Income Investments

\$132

million

Number of Investments

27

Companies

5.7x

Total Leverage

4.3x

Senior Leverage

7.3%

Cash Yield

14.2%

Est. Yield to Maturity

53%

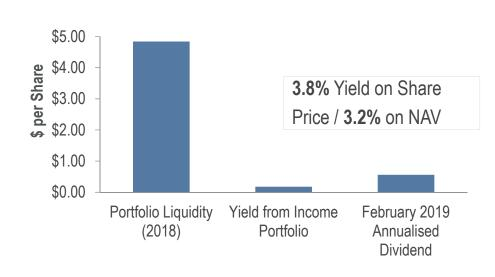
Floating Rate Debt

12

Equity Sponsors

Note: As of 28 February 2019. Leverage statistics exclude small business loan programs, credit opportunities and healthcare credit investments. Based on portfolio company data as of 31 December 2018. Small business loan programs are excluded from yield calculations but are at an interest rate at least at the rate stated above.

Dividends and Capital Position



Cash Position:

\$108.2 million of cash & available credit facility

Unfunded Commitments:

\$87.4 million of adjusted unfunded commitments

Commitment Coverage:

124% adjusted commitment coverage

2019 Buybacks:

147,296 shares bought back at a weighted average discount of 22%

Note: As of 28 February 2019. Dividend yields as of 28 February 2019 and are annualised based on the company's most recent dividend of \$0.28 per Share and the closing share price of £11.03, converted at the 28 February 2019 FX rate. Unfunded commitments are adjusted for funds past their investment period (except for reserves which may be called) and amounts which NBPE has the right to terminate if it so chooses. Shares bought back will be canceled.

NBPE Value Proposition

Industry leading manager

Capital appreciation from equity investments and income through dividend

Strong historic NAV and portfolio performance

Attractive fee structure

Solid corporate **governance** and oversight

DISCLAIMERS

Legal Disclaimer

BY ACCEPTING AND READING THIS DOCUMENT AND/OR ATTENDING THE PRESENTATION TO WHICH THIS DOCUMENT RELATES YOU WILL BE DEEMED TO HAVE REPRESENTED, WARRANTED AND UNDERTAKEN FOR THE BENEFIT OF NBPE, THE INVESTMENT MANAGER, NEUBERGER BERMAN AND OTHERS THAT (A) YOU ARE OUTSIDE OF THE UNITED STATES AND ARE AN "INVESTMENT PROFESSIONAL" (AS DEFINED ABOVE), (B) YOU HAVE READ AND AGREE TO COMPLY WITH THE CONTENTS OF THIS NOTICE, YOU WILL KEEP THE INFORMATION IN THE INVESTOR MATERIALS AND DELIVERED DURING ANY PRESENTATION OR CONTAINTED IN ANY ACCOMPANYING DOCUMENT AND ALL INFORMATION ABOUT NEUBERGER BERMAN CONFIDENTIAL, AND WILL NOT REPRODUCE OR DISTRIBUTE, IN WHOLE OR IN PART, (DIRECTLY OR INDIRECTLY) ANY SUCH INFORMATION, UNTIL SUCH INFORMATION HAS BEEN MADE PUBLICLY AVAILABLE AND TAKE ALL REASONABLE STEPS TO PRESERVE SUCH CONFIDENTIALITY, AND (C) YOU ARE PERMITTED, IN ACCORDANCE WITH APPLICABLE LAWS, TO RECEIVE SUCH INFORMATION.

ALL INVESTMENTS ARE SUBJECT TO RISK. PAST PERFORMANCE IS NOT INDICATIVE OF, OR A GUARANTEE OF, FUTURE PERFORMANCE.. PROSPECTIVE INVESTORS ARE ADVISED TO SEEK EXPERT LEGAL, FINANCIAL, TAX AND OTHER PROFESSIONAL ADVICE BEFORE MAKING ANY INVESTMENT DECISION. THE VALUE OF INVESTMENTS MAY FLUCTUATE. RESULTS ACHIEVED IN THE PAST NOT INDICATIVE OF, OR A GUARANTEE OF, FUTURE RESULTS..ANY OF OUR OPINIONS EXPRESSED HEREIN ARE OUR CURRENT OPINIONS ONLY AND MAY BE SUBJECT TO CHANGE. STATEMENTS MADE HEREIN ARE AS OF THE DATE OF THIS DOCUMENT AND SHOULD NOT BE RELIED UPON AS OF ANY SUBSEQUENT DATE. PAST PERFORMANCE IS NOT INDICATIVE OF, OR A GUARANTEE OF, FUTURE PERFORMANCE.

THIS DOCUMENT IS ISSUED BY NBPE WHOSE REGISTERED ADDRESS IS AT LEFEBVRE PLACE, PO BOX 225, LEFEBVRE STREET, ST. PETER PORT, GUERNSEY.

Legal Disclaimer

THIS DOCUMENT, ANY PRESENTATION MADE IN CONJUNCTION WITH THIS DOCUMENT AND ANY ACCOMPANYING MATERIALS (THE "INVESTOR MATERIALS") ARE STRICTLY CONFIDENTIAL AND MAY NOT BE COPIED, DISTRIBUTED, PUBLISHED OR REPRODUCED IN WHOLE OR IN PART, OR DISCLOSED OR DISTRIBUTED BY RECIPIENTS TO ANY OTHER PERSON. ANY RECIPIENT OF THE INVESTOR MATERIALS AGREES TO KEEP PERMANENTLY CONFIDENTIAL ALL INFORMATION THEREIN NOT ALREADY IN THE PUBLIC DOMAIN.

The Investor Materials are not for release, publication or distribution (directly) in or into the United States, Canada, Australia, Japan, the Republic of South Africa or to any "US person" as defined in Regulation S under the United States Securities Act or into any other jurisdiction where applicable laws prohibit their release, distribution or publication. They do not constitute an offer of securities for sale anywhere in the world, including in or into the United States, Canada, Australia Japan or the Republic of South Africa. No recipient may distribute, or make available, the Investor Materials (directly or indirectly) to any other person. Recipients of the Investor Materials should inform themselves about and observe any applicable legal requirements in their jurisdiction in which they reside or conduct business.

The Investor Materials have been prepared by NB Private Equity Partners Limited ("NBPE") and NB Alternatives Advisers LLC (the "Investment Manager"). No member of the Neuberger Berman Group nor any of their respective directors, officers, employees, advisors, representatives, or other agents makes or has been authorised to make any representation or warranties (express or implied) in relation to NBPE or as to the truth, accuracy or completeness of the Investor Materials, or any other written or oral statement provided, or any information on which the Investor Materials is based (including, without limitation, information obtained from third parties) or any other information or representations supplied or made in connection with the Investor Materials or as to the reasonableness of any projections which the Investor Materials contain. The aforementioned persons disclaim any and all responsibility and liability whatsoever, whether arising in tort, contract or otherwise, for any errors, omissions or inaccuracies in such information or opinions or for any loss, cost or damage suffered or incurred howsoever arising, directly or indirectly, from any use of the Investor Materials or their contents by the recipient or any other person or otherwise in connection with the Investor Materials. Persons receiving or reviewing the Investor Materials must make all trading and investment decisions in reliance on their own judgement. No statement in the Investor Materials is intended to be nor may be construed as a profit forecast.

In particular, no representation or warranty is given as to the achievement or reasonableness of, and no reliance should be placed on any projections, targets, estimates or forecasts contained in the Investor Materials and nothing in the Investor Materials is or should be relied on as a promise or representation as to the future. The name "Neuberger Berman" is used interchangeably throughout these materials for a number of entities that are part of, or are associated with, the Neuberger Berman Group and when used in this notice includes all such entities.

This Investor Materials do not constitute a prospectus or offering memorandum or an offer in respect of any securities and are not intended to provide the basis for any decision in respect of NBPE or other evaluation of any securities of NBPE or any other entity and should not be considered as a recommendation that any investor should subscribe for or purchase any such securities or the fact of their distribution in any manner whatsoever form the basis of, or be relied on in connection with, any contract or investment decision whatsoever, in any jurisdiction. Neither the issue of the Investor Materials nor report to sell or invitation to purchase any securities of NBPE and no information set out in the Investor Materials or referred to in other written or oral information is intended to form the basis of any contract of sale, investment decision to purchase any securities referred to in it.

The information contained in the Investor Materials is given as at the date of its publication (unless otherwise marked) and is subject to updating, revision and amendment. No reliance may be placed for any purpose whatsoever on the information of opinions contained in the Investor Materials is given as at the date of its publication (unless otherwise marked) and is subject to updating, revision and amendment. No reliance may be placed for any purpose whatsoever on the information of opinions contained in the Investor Materials are not intended to be complete or to constitute all of the information necessary to adequately evaluate the consequences of investing in NBPE. The contents of the Investor Materials have not been approved (in whole or any part) by any competent regulatory or supervisory authority.

The Investor Materials are made available for information purposes only. The Investor Materials, which are not a prospectus or listing particulars or an admission document, do not contain any representations, do not constitute or form part of any offer or invitation to sell or transfer, or to underwrite, subscribe for or acquire, any shares or other securities, and do not constitute or form any part of any solicitation of any such offer or invitation, nor shall they are or any part of them or the fact of their distribution form the basis of or be relied upon in connection with any contract therefore, and do not constitute a recommendation reparting the securities of NBPE.

Neither NBPE nor Neuberger Berman gives any undertaking to provide the recipient with access to any additional information, or to update the Investor Materials or any additional information, or to correct any inaccuracies in them which may become apparent and the distribution of the Investor Materials shall not be deemed to be any form of commitment on the part of NBPE, the Investment Manager or Neuberger Berman to proceed with any transaction.

Legal Disclaimer

THE PROMOTION OF NBPE AND THE DISTRIBUTION OF THE INVESTOR MATERIALS IN THE UNITED KINGDOM IS RESTRICTED BY LAW. ACCORDINGLY, THIS COMMUNICATION IS DIRECTED ONLY AT (I) PERSONS OUTSIDE THE UNITED KINGDOM TO WHOM IT IS LAWFUL TO, COMMUNICATE TO, OR (II) PERSONS HAVING PROFESSIONAL EXPERIENCE IN MATTERS RELATING TO INVESTMENTS WHO FALL WITHIN THE DEFINITION OF "INVESTMENT PROFESSIONALS" IN ARTICLE 19(2) OF THE FINANCIAL SERVICES AND MARKETS ACT 2000 (FINANCIAL PROMOTION) ORDER 2005 (AS AMENDED), OR (III) HIGH NET WORTH COMPANIES, UNINCORPORATED ASSOCIATIONS AND PARTNERSHIPS AND TRUSTEES OF HIGH VALUE TRUSTS AS DESCRIBED IN ARTICLE 49(2) OF THE FINANCIAL SERVICES AND MARKETS ACT 2000 (FINANCIAL PROMOTION) ORDER 2005 (AS AMENDED); PROVIDED THAT IN THE CASE OF PERSONS FALLING INTO CATEGORIES (II) OR (III), THE COMMUNICATION IS ONLY DIRECTED AT PERSONS WHO ARE ALSO "QUALIFIED INVESTORS" AS DEFINED IN SECTION 86 OF THE FINANCIAL SERVICES AND MARKETS ACT 2000 (EACH A "RELEVANT PERSON"). ANY INVESTMENT OR INVESTMENT ACTIVITY TO WHICH THIS COMMUNICATION RELATES IS AVAILABLE ONLY TO AND WILL BE ENGAGED IN ONLY WITH SUCH RELEVANT PERSONS. WITHIN THE UNITED KINGDOM WHO RECEIVE THIS COMMUNICATION (OTHER THAN PERSONS FALLING WITHIN (II) AND (III) AND WEYER SHOULD NOT RELLY ON OR ACT UPON THIS COMMUNICATION. YOU REPRESENT AND AGREE THAT YOU ARE A RELEVANT PERSON.

NBPE HAS NOT BEEN, AND HAS NO INTENTION TO BE, REGISTERED UNDER THE U.S. INVESTMENT COMPANY ACT OF 1940, AS AMENDED (THE "INVESTMENT COMPANY ACT") AND INVESTORS ARE NOT AND WILL NOT BE ENTITLED TO THE BENEFITS OF THAT ACT. THE SECURITIES DESCRIBED IN THIS DOCUMENT HAVE NOT BEEN AND WILL NOT BE REGISTERED UNDER THE SECURITIES ACT OR THE LAWS OF ANY STATE OF THE UNITED STATES. CONSEQUENTLY, SUCH SECURITIES MAY NOT BE OFFERED OR SOLD IN THE UNITED STATES OR TO U.S. PERSONS (AS SUCH TERM IS DELINED IN REGULATION S UNDER THE SECURITIES ACT UNLESS SUCH SECURITIES ARE REGISTERED UNDER THE SECURITIES ACT OR AN EXEMPTION FROM THE REGISTRATION REQUIREMENT OF THE SECURITIES ACT IS AVAILABLE. NO PUBLIC OFFERING OF THE SECURITIES IS BEING MADE IN THE UNITED STATES.

PROSPECTIVE INVESTORS SHOULD TAKE NOTE THAT ANY SECURITIES MAY NOT BE ACQUIRED BY INVESTORS USING ASSETS OF ANY RETIREMENT PLAN OR PENSION PLAN THAT IS SUBJECT TO PART 4 OF SUBTITLE B OF TITLE I OF THE UNITED STATES EMPLOYEE RETIREMENT INCOME SECURITY ACT OF 1974, AS AMENDED ("ERISA") OR SECTION 4975 OF THE UNITED STATES INTERNAL REVENUE CODE OF 1986, AS AMENDED (THE "CODE"), ENTITIES WHOSE UNDERLYING ASSETS ARE CONSIDERED TO INCLUDE "PLAN ASSETS" OF ANY SUCH RETIREMENT PLAN OR PENSION PLAN, OR ANY GOVERNMENTAL PLAN, CHURCH PLAN, NON-U.S. PLAN OR OTHER INVESTOR SUBJECT TO ANY STATE, LOCAL, NON-U.S. OR OTHER LAWS OR REGULATIONS SIMILAR TO TITLE I OR ERISA OR SECTION 4975 OF THE CODE OR THAT WOULD HAVE THE EFFECT OF THE REGULATIONS ISSUED BY THE UNITED STATES DEPARTMENT OF LABOR SET FORTH AT 29 CFR SECTION 2510.3-101, AS MODIFIED BY SECTION 3/42) OF ERISA

THE MERITS OR SUITABILITY OF ANY SECURITIES MUST BE INDEPENDENTLY DETERMINED BY THE RECIPIENT ON THE BASIS OF ITS OWN INVESTIGATION AND EVALUATION OF NBPE, THE INVESTMENT MANAGER, AND NEUBERGER BERMAN. ANY SUCH DETERMINATION SHOULD INVOLVE, AMONG OTHER THINGS, AN ASSESSMENT OF THE LEGAL, TAX, ACCOUNTING, REGULATORY, FINANCIAL, CREDIT AND OTHER RELATED ASPECTS OF THE SECURITIES. RECIPIENTS OF THIS DOCUMENT AND THE PRESENTATION ARE RECOMBRINGDED TO SEEK THEIR OWN INDEPENDENT LEGAL, TAX, FINANCIAL AND OTHER ADVICE AND SHOULD RELY SOLELY ON THEIR OWN JUDGMENT, REVIEW AND ANALYSIS IN EVALUATING NBPE, THE INVESTMENT MANAGER AND NET IREGER BERMAN. AND THEIR BUSINESS AND AFFAIRS

THIS INVESTOR MATERIALS MAY CONTAIN CERTAIN FORWARD-LOOKING STATEMENTS, FORWARD-LOOKING STATEMENTS RELATE TO EXPECTATIONS, BELIEFS, PROJECTIONS, FUTURE PLANS AND STRATEGIES, ANTICIPATED EVENTS OR TRENDS AND STRATEGIES, ANTICIPATED EVENTS OR TRENDS AND STRATEGIES, ANTICIPATED EVENTS OR TRENDS AND STRATEGIES, ANTICIPATE BELIEFS, "COULD", "ESTIMATE", "EVENCT", "MAY", "PLAN", "POTENTIAL", "SHOULD", "WILL", AND "WOULD", OR THE NEGATIVE OF THOSE TERMS OR OTHER COMPARABLE TERMINOLOGY. THE FORWARD-LOOKING STATEMENTS ARE BASED ON NBPE'S AND/OR NEUBERGER BERMAN'S BELIEFS, ASSUMPTIONS AND EXPECTATIONS OF FUTURE PERFORMANCE AND MARKET DEVELOPMENTS, TAKING INTO ACCOUNT ALL INFORMATION CURRENTLY AVAILABLE AND ARE INTENDED ONLY TO ILLUSTRATE HYPOTHETICAL RESULTS UNDER THOSE BELIEFS, ASSUMPTIONS AND EXPECTATIONS, (NOT ALL OF WHICH HILL BE SPECIFIED HEREIN), NOT ALL RELEVANT EVENTS OR CONDITIONS MAY HAVE BEEN CONSIDERED IN DEVELOPING SUCH BELIEFS, ASSUMPTIONS, AND EXPECTATIONS, CAN CHANGE AS A RESULT OF MANY POSSIBLE EVENTS OR FACTORS, NOT ALL OF WHICH ARE KNOWN OR ARE WITHIN NBPE'S OR NEUBERGER BERMAN'S CONTROL, IF A CHANGE OCCURS, NBPE'S BUSINESS, FINANCIAL CONDITION, LIQUIDITY AND RESULTS OF OPERATIONS MAY VARY MATERIALLY FROM THOSE EXPRESSED IN FORWARD-LOOKING STATEMENTS, SOME OF THE FACTORS THAT COULD CAUSE ACTUAL RESULTS TO VARY FROM THOSE EXPRESSED IN FORWARD-LOOKING STATEMENTS, INTENDED FOR AND ACHIEVES EXPECTED RATES OF RETURN; NBPE'S BAND THE INVESTMENT MANAGER'S ABILITY TO EXECUTE NBPE'S INVESTMENTS, THE CONTINUED HE INVESTMENT MANAGER AS MANAGER OF NBPE'S INVESTMENTS, THE CONTINUED OF THE INVESTMENT MANAGER AS MANAGER OF NBPE'S INVESTMENTS, THE CONTINUED OF RETURNS ON INVESTMENTS THAT THE BREMAKS; CHANGES IN FINANCIAL CONDITION AND LIQUIDITY, CHANGES IN THE MARKETS AND THE INVESTMENT MANAGER'S AND THE INVESTMENT THAT THE NBPE MAKES; CHANGES IN FINANCIAL MARKETS, INTEREST RATES OR INDUSTRY, GENERAL ECONOMIC OR POLITICAL CONDITIONS, AND THE GENERAL VOLATILITY

BY THEIR NATURE, FORWARD-LOOKING STATEMENTS INVOLVE KNOWN AND UNKNOWN RISKS AND UNCERTAINTIES BECAUSE THEY RELATE TO EVENTS, AND DEPEND ON CIRCUMSTANCES THAT MAY OR MAY NOT OCCUR IN THE FUTURE. FORWARD-LOOKING STATEMENTS ARE NOT GUARANTEES OF FUTURE PERFORMANCE. ANY FORWARD-LOOKING STATEMENTS ARE ONLY MADE AS AT THE DATE OF THE INVESTOR MATERIALS, AND NEITHER NBPE NOR THE INVESTMENT MANAGER ASSUMES ANY OBLIGATION TO UPDATE FORWARD-LOOKING STATEMENTS SET FORTH IN THE INVESTOR MATERIALS WHETHER AS A RESULT OF NEW INFORMATION, FUTURE EVENTS, OR OTHERWISE, EXCEPT AS REQUIRED BY LAW OR OTHER ASPLICABLE REGULATION. IN LIGHT OF THESE RISKS, UNCERTAINTIES, AND ASSUMPTIONS, THE EVENTS DESCRIBED BY ANY SUCH FORWARD-LOOKING STATEMENTS MIGHT NOT OCCUR. NBPE QUALIFIES ANY AND ALL OF THEIR FORWARD-LOOKING STATEMENTS BY THESE CAUTIONARY FACTORS, PLEASE KEEP THIS CAUTIONARY NOTE IN MIND WHILE CONSIDERING THE INVESTOR MATERIALS.